**Swim School** 

## Accessing the customer portal

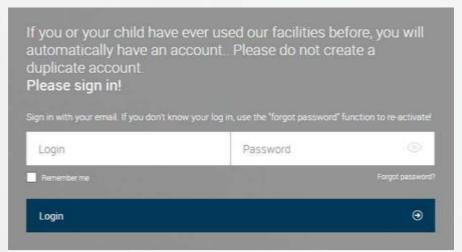
Welcome to HBF Arena. We are super excited that you wish to join one of our programs. To enrol into any of our programs, please follow the below steps:

- 1. Visit the HBF Arena Website: www.hbfarena.com.au
- 2. Click the login button (circled in red) to get to our customer portal page.



## Existing accounts – you or your child have used or enquired about our swim school program previously

1. You already have an account created and only need to login.



- Your login is your registered email address.
- 3. Your password is what you have registered previously:

If you have never logged in before you can activate a password by using the forgotten password link. If you have any difficulties, get in touch with us.

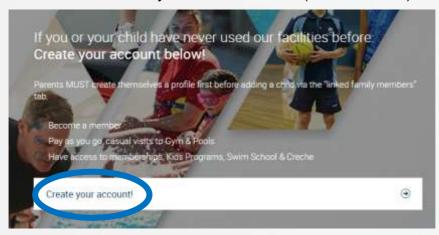
- 4. Once logged in you can:
  - Update all details except Date of Birth and Email address
  - Add linked family members
  - View all bookings for yourself and linked family members
  - Update your payment source
  - Process outstanding payments
  - Enrol into programs/classes
  - Freeze swimming lessons for holidays
  - View yours and linked family members skills
  - Purchase other products





New Customers – you or child have never been booked into or enquired about our swim school program before

1. Click the Create your account button (circled in Blue)



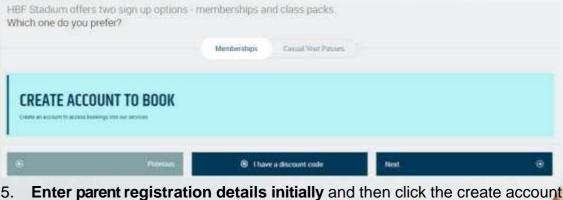
Select your chosen Venue and then the next button

We have two clubs. Which club would you like to attend?		
HBF Arena Joondalup, Kennedya Drive	HBF Stadium Mount Clairemont, 100 Stephenson Ave	
	Next	•

Click Creche and then the next button to access the 'Create account to book' page.

mberships and PAYG ich option do you prefer?			
Pool Entry		Gym	
Creche			
	Previous	Next	•

Click the "Create account to book" option and then the next button.

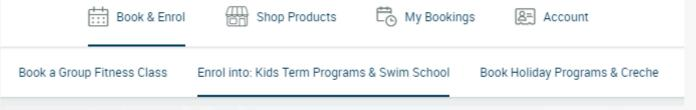


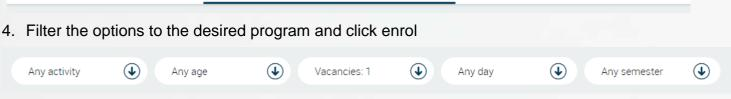
button. If children need to be added do this at the next step.

- 6. Add children by clicking "Linked Family Members" and repeat steps 2 to 5 for each child. Children do not require an email address or phone number.
- Add your chosen payment source by clicking **Account**, then Payment Settings and Add new payment method Your swim school class will only be processed correctly if you include payment details.
- \*\*Show us your HBF health insurance card to get a 10% discount on applicable bookings\*\*

## **Enrolling into swimming lessons**

- 1. If you are unsure of your child's swim level, please use our website **Swim Level Finder**
- 2. Log into the customer portal and check you and your childs details are correct
- 3. Select the options Book and Enrol and then Enrol into: Kids Term Programs & Swim School





- a. Continuous Swim Enrolment:
  - i. Choose activity type matching child's level (eg: HBFA School Age Level 1-2)
  - ii. Choose the correct level (eg: Level 2)
  - iii. Select the day you wish to attend (eg: Tuesday)
  - iv. All available spaces will have the enrol option next to the class: click the enrol button of the class you wish to attend, then next to the child you wish to enrol follow the assess level prompts to confirm your level and then click enrol and follow the online prompts
- Your booking is now complete and you can check your booking using the My Bookings option in your customer portal.
- Repeat the above processes when enrolling for multiple weeks/children.

